# Using ISAWS, CWS/CMS and WTW Data to Identify Linked Clients

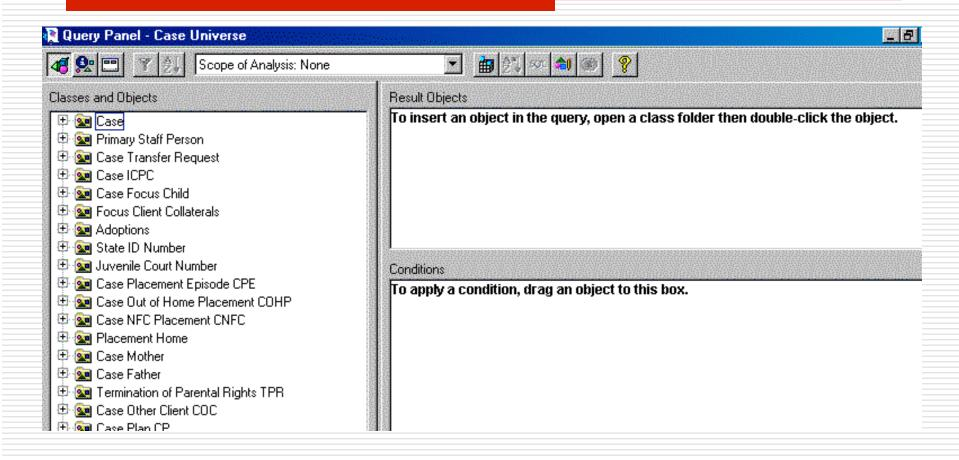
Building reports to improve service coordination and provide better outcomes

# The Software Programs

- ACCESS
- Crystal Reports
- Business Objects
- □ WTW
- CWS/CMS
- □ ISAWS

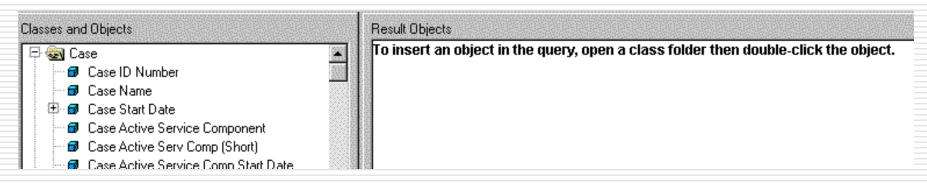
# First Step

- The first step is to use Business Objects to run a report in the CWS/CMS System
- This will give you a table with all open CWS cases and the services in their active case plan



Case Active Service Comp Duration
Case Intervention Reason
Case Voluntary Status (Most Recent)
Case Projected End Date
Case End Date
Case Closure Reason
Case County Name
Case State Name

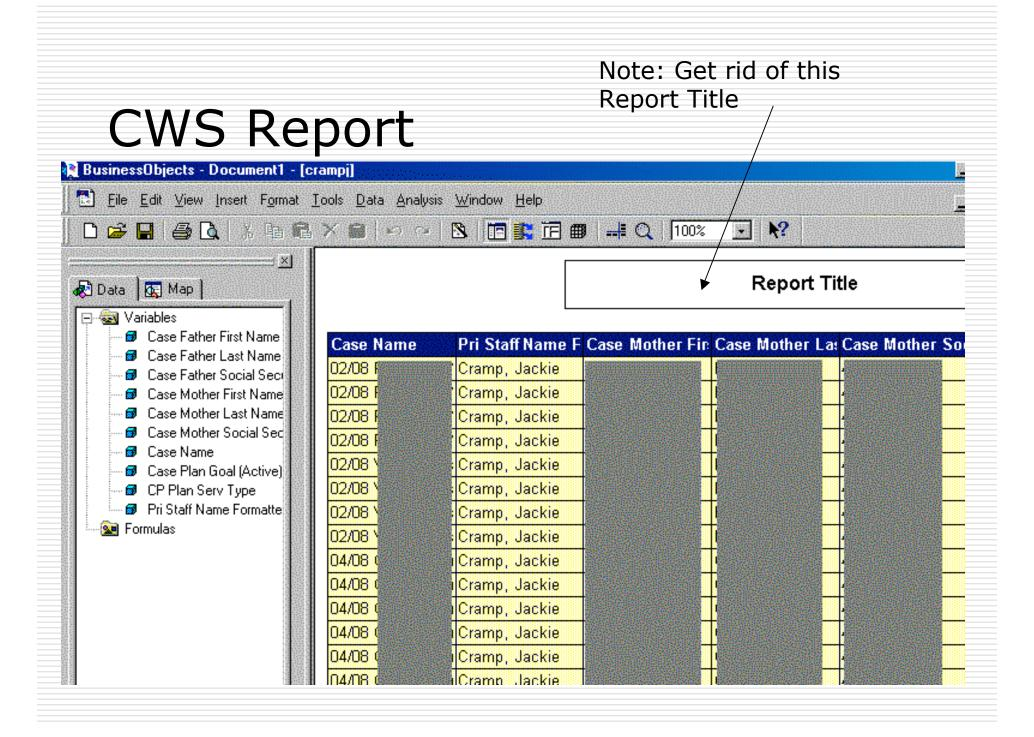
Only one condition is necessary, Case End Date must be null



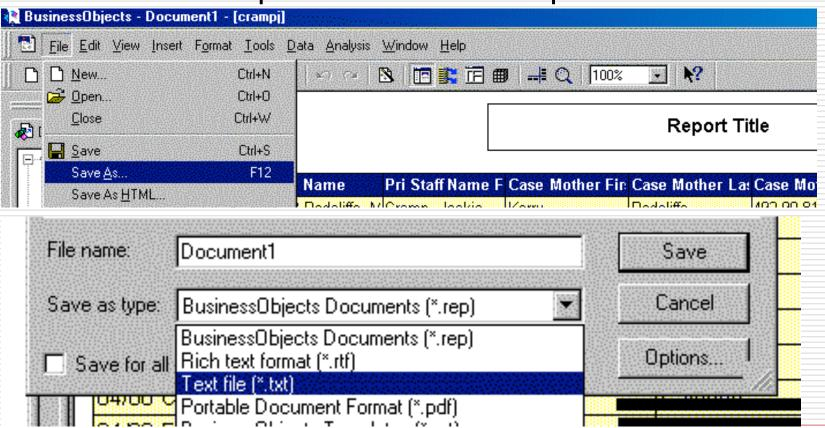
To the Results Objects Section add the following fields

- ☐ Case Name ☐
- Pri Staff Name Formatted
- Case Mother First Name
- Case Mother Last Name
- Case Father First Name
- Case Father Last Name

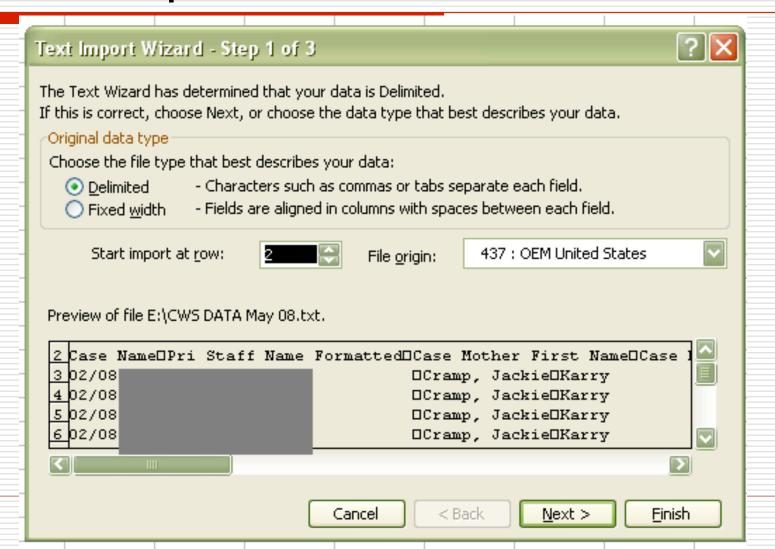
- Case Father SSN
- Case Mother SSN
- Case Mother Birth Date
- Case Father Birth Date
- □ CP Goal (active)
- CP Serv Type



The next step is to save the report as a text file



Simply follow the Wizard being sure to look at the preview window to see that data is formatted correctly



- SSN dashes must be removed!
- Create an update query called SSN

Fixer

Create query in Design view
Create query by using wizar
CPS DATA
SSN Fixer

Function RemoveAlphas(ByVal AlphaNum As Variant)

Dim Clean As String

```
Dim Pos, A_Char$

Pos = 1
If IsNull(AlphaNum) Then Exit Function

For Pos = 1 To Len(AlphaNum)
    A_Char$ = Mid(AlphaNum, Pos, 1)
    If A_Char$ >= "0" And A_Char$ <= "9" Then
        Clean$ = Clean$ + A_Char$
    End If
Next Pos

RemoveAlphas = Clean$
```

**End Function** 

# Create a Union Query

In order to consolidate father and mother columns create a union query using the following SQL Language

```
SELECT [Case Mother First Name] AS [Parent First],
    [Case Mother Last Name] AS [Parent Last], [Case ID Number], [Case Mother Social Security No] as [Parent SSN], [Case Plan Goal (Active)], [CP Plan Serv Type],
    [Case Mother Birth Date] as [Parent DOB]

FROM [CPS Data Table];

UNION SELECT [Case Father First Name] AS [Parent First], [Case Father Last Name] AS [Parent Last],
    [Case ID Number], [Case Father Social Security No] as [Parent SSN], [Case Plan Goal (Active)], [CP Plan Serv Type], [Case Father Birth Date] as [Parent DOB]

FROM [CPS Data Table];
```

# On to Crystal Reports

- The next step is to build a report in Crystal Reports
- We will link to the Union Query we just made as well as linking to ISAWS Adhoc tables and finally build a subreport which links to data in the WTW Adhoc tables

### **ISAWS** Data

This Report uses the following Tables from ISAWS

CASE\_DETAILS
CASE\_INDIVIDUAL\_PROG\_DETAILS
INDIVIDUAL\_DETAILS
INDIVIDUAL\_WORK\_REG\_DETAILS
SFU\_CW\_INDV\_SANCTION\_DETAILS

# ISAWS LINKS

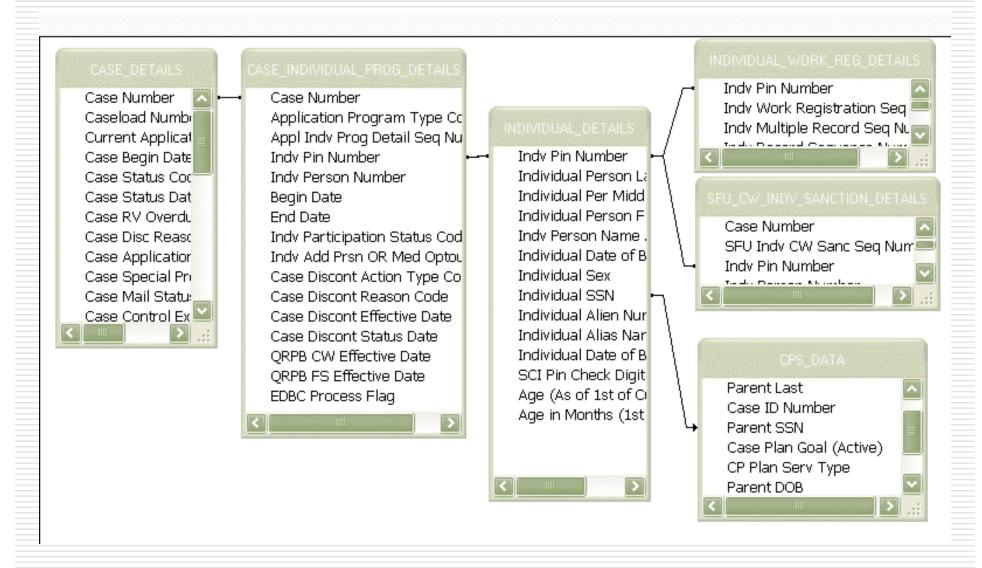


## Select Conditions

In order to show only open AFDC Cases use the following conditions

ISNull({CASE\_INDIVIDUAL\_PROG\_DETAILS.End Date}) and {CASE\_INDIVIDUAL\_PROG\_DETAILS.Application Program Type Code} = "AFDC"

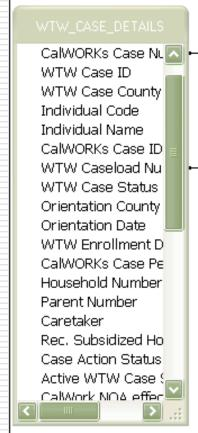
# Link the {INDIVIDUAL\_DETAILS.Individual SSN} to the [Parent SSN] field of the CPS Data Table



# WTW SubReport

- The WTW report is created the same as the ISAWS Report
- The next slide shows the tables and their relationships

WTW SubReport





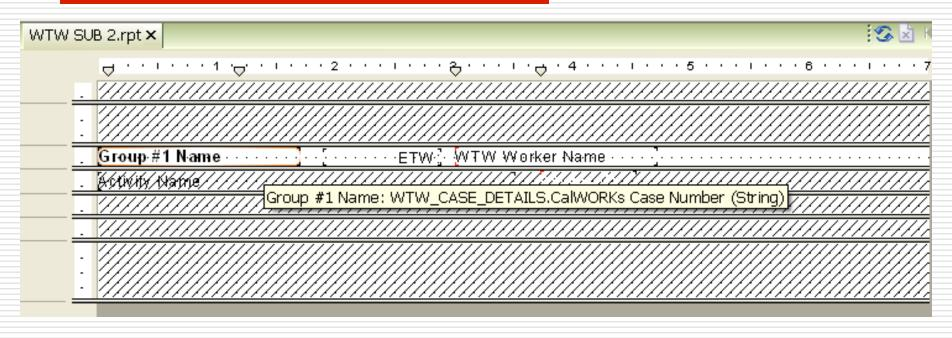
### CalWORKs Case Number CalWORKs Case Person WTW Case ID CalWORKs Case ID Plan Month Plan Year Plan Type Code Plan Type Desc Plan Version Number Plan ID Plan Required Hours Per Plan Duration Plan Sign Date Plan Refused to Sign Dat Active Plan Start Date Active Plan End Date Plan Status Plan Invalid Reason Desc Plan Comments Created By Creation Date Last Updated By

Last Update Date

Cin Number

### ACTIVITY\_STATUS\_HISTORY Cin Number CalWORKs Case Number CalWORKs Case Person Numb Plan ID Plan Name Activity ID **Activity Name** Activity Status Activity Outcome Description Status Effective Date Status Changed Date Created By Creation Date Last Updated By Last Update Date

# WTW SubReport



- •CalWORKS Case Number
- Activity Name
- •WTW Worker Name

# Final Product

# Here are the fields and layout

-	Linkages Report - Detailed Cases with Reunification Services and Open Cash Aid Cases
-	
- -	Social Worker: Group #1 Name
-	CalWORKs: Case #: Case: Num, {Parent Last}, {Parent First} @Work: Eligible   Sanction @SanctReas   Child Welfare Case Plan Activities
	\$\PX\$\X\$\X\X\X\X\X\X\X\X\X\X\X\X\X\X\X\X
-	CalWORKs Case Plan Activities  WTW SUB 2 rpt

### Social Worker: Langevin, Michael

CalWORKs Case #:

Not Work Eligible

Sanction: No Sanction

#### Child Welfare Case Plan Activities

FP - Child Care

FP - Employment and Training

FP - Regional Center Services

General Counseling

HEP - CHDP Physical Exam

HEP - Periodic Dental Exam

Parenting Education Program

SW Plan Contact

Teaching And Demo Homemakers

#### CalWORK's Case Plan Activities

0079353

ETW: ROMERO, SHANDA

lcrew.

JOBSEARCH

ORIENT/APPR

SURVIVAL 101

VOC ED--BUAD 45

VOC ED--WORKPLACE SUCCESS

WEX.

WF1 CREW (FT)

WORK STUDY

WORKPLACE SUCCESS

## TLC Eligibility Report

Caseload Number: 0030

Case #:

Program

Name

МC

Caseload Number: 0031

Case #:

<u>Program</u>

<u>Name</u>

AFDC

MС

Caseload Number: 0033

Case #:

<u>Program</u>

<u>Name</u>

МC

## All this WORK!!!

- These reports are distributed to the CPS Social Worker, ETW and Supervisors
- These reports ensure everyone eligible completes the next step
- Coordinated Case Planning